
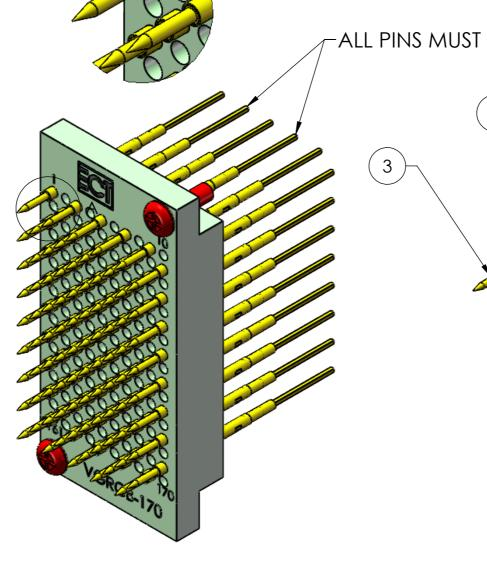
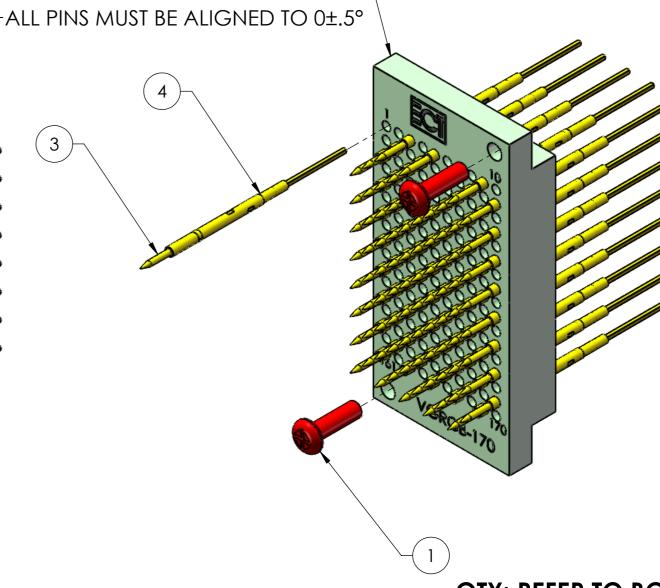
ITEM NO.	PART NUMBER	DESCRIPTION	QTY.
1	A19304-2	SCR, PAN HD, #4-40 x 0.375", SST	2
2	B10783-1	3-1 CONTACT BLOCK (170 PTS)	
3	EPA-2B40	(Ri) PROBE	85
4	SPR-2W-2 A RECEPT SPR-2W-2		85

REV.	DESCRIPTION	DFT	DATE	ECR NO.
Α	INITIAL RELEASE	YAN ZHANG	3/17/15	NIL
AB	ADDED SOCKET HEIGHT INSTRUCTION	D.HERNANDEZ	8/22/2016	NIL
В	ADDED ALIGNMENT CALL OUT FOR RECEPTACLES	K.G.	9/5/2018	1050

–Socket Height 1.5mm (0.060 in) TYP $/_{\!\sf AB}\!\!\setminus$







QTY: REFER TO BOM

- DIMENSIONAL LIMITS APPLY AFTER TREATMENT. REMOVE ALL SHARP EDGES.

THIS DOCUMMENT IS
THE PROPERTY OF, AND
CONTAINS INFORMATION
PROPERIETARY TO EVERETT
CHARLES TECHNOLOGIES.
IT IS TO BE RETURED UPON
REQUEST. REPRODUCTION
BY ANY MEANS, DISCLOSURE
OR USE OF ITS CONTENTS FOR
WHICH IT IS LOANED, WITHOUT
WRITTEN CONSENT OF EVERETT
CHARLES TECHNOLOGIES IS
STRICTLY PROHIBITED.

DETAIL A SCALE 4:1

> UNLESS OTHERWISE SPECIFIED: 1. DIMENSIONS ARE IN INCHES 2. DEBURR ALL SHARP EDGES: .01 x 45° 3. DO NOT SCALE DRAWING 4. TOLERANCES: .ANGLES ± 0.5° $.XX \pm 0.02$

.XXX ± 0.005 .XXXX ± 0.0005 5. MACHINING REQUIRED:

PROJECTION: DRAWN BY: **YAN ZHANG ENGR APVD** MATERIAL

EVERETT CHARLES TECHNOLOGIES

TITLE A VGRCB-85H SCALE DOCUMENT NUMBER 1.8: 820491 TREATMENT Α4

CAD TOOL: SOLIDWORKS

SHEET

1 OF 1

REV

В